

Advanced Heating & Hot Water Systems

Phoenix. LIGHT DUTY

Highly Efficient Stainless Steel Gas-Fired Water Heater



76,000 Btuh 50, 60 & 80 Nominal Gallon Tanks

Up to 97% Thermal Efficiency Up to .90 UEF Modulating Combustion System 316L Stainless Steel Tank

Multiple Venting Options

-2" PVC, CPVC or ULC S636 pipe -Combined vent length of 150 ft










Phoenix LD A CLOSER LOOK

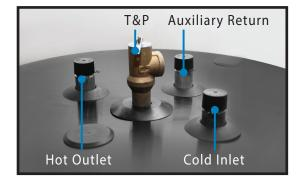




NO Anode Rods Needed!

All coated tanks require anodes to delay the inevitable corrosion and tank failure. The Phoenix Light Duty stainless steel tank will outlast any coated steel tank in the market!

High Efficiency Stainless Steel Gas-Fired Water Heater





Heat Exchanger

Cupronickel spiral design that expands and contracts rapidly with the change in temperature resisting scale build-up.

-Durable Construction

-High Performance

-Excellent Heat Transfer Capabilities



CONTROL & DISPLAY



Functions

- 1. Menu Navigation Down
- 2. Menu Navigation Up
- 3. Decreases the DHW Setpoint
- 4. Increases the DHW Setpoint
- 5. ECO Mode: provides real energy SAVINGS, WHEN LESS HOT WATER IS NEEDED
- 6. Reset
- 7. Off/DHW Mode Enable

FEATURES

Modulating Combustion System

- 3:1 turndown ratio 25,000 to 76,000 Btuh
- -Ultra Low NOx compliant

Superior 316L Stainless Steel Tank Construction

- -3 tank sizes: 50, 60, & 80 nominal gallons
- -Laser welded precision, lightweight tank
- No anode rods needed

Highly Efficient Combustion Heat Exchanger

- The Phoenix Light Duty uses the latest, patented technology and is covered by U.S. Patent No. 10,024,57, it's cupronickel heat exchanger design boasts excellent heat transfer properties and resists corrosion
- -High grade stainless steel burner

Venting

- -2" PVC, CPVC or ULC S636 pipe
- -Combined vent length of 150 feet
- -Two pipe / single pipe, balanced or unbalanced venting system

The Phoenix LD performs better than tankless

- Avoid inconsistent water fluctuations
- No minimum flow rates needed to provide hot water

with an

-Deliver hot water to multiple outlets and large volume showers faster

Advanced Electronic Control

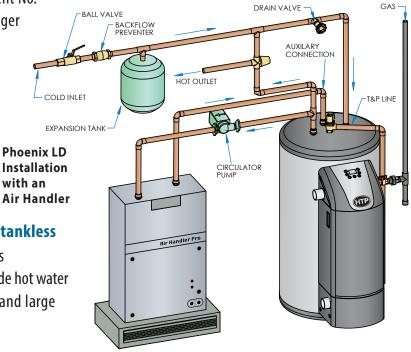
-Easy to read LCD (icon and text) display

Highly Efficient Operation

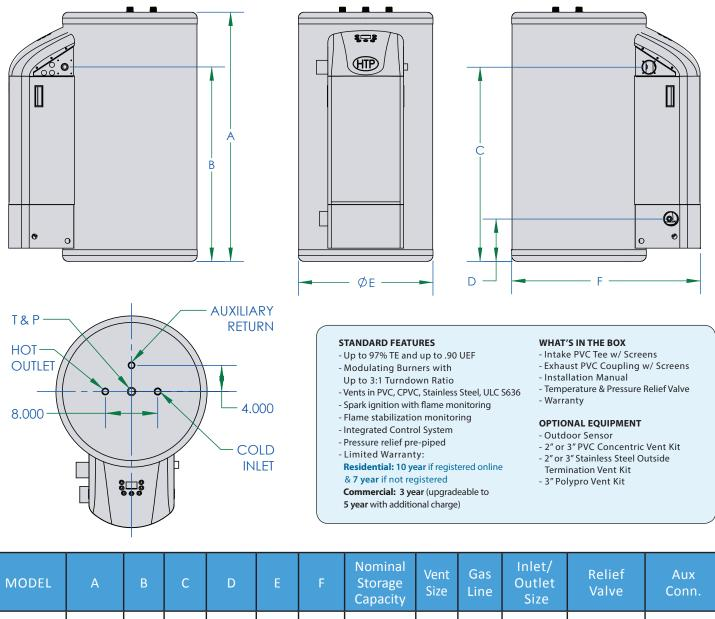
- -Up to 97% Thermal Efficiency
- -Up to .90 Uniform Energy Factor

Ease of Installation

- -Top ports on inlet and outlet
- -Top connect auxiliary port for recirculation line or AIR HANDLER piping, increases overall efficiency



PhoenixLD Specifications



MODEL	A	В	J	U	E	F	Capacity	Size	Line	Size	Valve	Conn.
PH76-50	44.75″	33"	33"	6.75″	23″	32.5″	50 GAL.					
PH76-60	52.625″	33″	33″	6.75"	23″	32.5″	60 GAL.	2″	1/2"	3/4" NPT	3/4" FNPT	3/4" NPT
PH76-80	69"	33"	33"	6.75"	23″	32.5″	80 GAL.					

MODEL	Btuh	DOE Rated Storage Volume	UEF	Recovery Efficiency	First Hour Rating	First Hour Rating Bin	Thermal Efficiency	Recovery GPH At 90° F Rise	Max. Temp Limit
PH76-50	25,000 - 76,000	48 GAL.	.90	96%	154 GAL.	High	97%		
PH76-60	25,000 - 76,000	58 GAL.	.88	97%	157 GAL.	High	97%	98	160°F
PH76-80	25,000 - 76,000	77 GAL.	.87	94%	206 GAL.	High	95%		
PH76-80S*	25,000 - 76,000	77 GAL.	N/A	94%	206 GAL.	High	95 %	107	

* Solar

In accordance with our company policy of ongoing product improvement, HTP Inc. reserves the right to make changes without prior notice. 272 Duchaine Blvd, New Bedford, MA 02745 • 1-800-323-9651 • www.htproducts.com

MKTLIT-53 - 07/ 2019 © HTP